



November 07, 2022

BSE Limited Corporate Relationship Department Phiroze Jeejeebhoy Towers, Dalal Street, Fort, Mumbai – 400 001. National Stock Exchange of India Limited Listing Department Exchange Plaza, Bandra-Kurla Complex, Bandra (East), Mumbai – 400 051.

Scrip code: 512529

Dear Sir/ Madam,

Symbol: SEQUENT

Subject: Outcome of Board Meeting held on November 07, 2022, along with Unaudited Standalone & Consolidated Financial Results for the quarter and half year ended September 30, 2022.

Pursuant to Regulation 30 (read with Part A of Schedule III) and Regulation 33 of the Securities and Exchange Board of India (Listing Obligations and Disclosure Requirements) Regulations, 2015, we would like to inform you that the Board of Directors at its Meeting held today, *inter-alia*, considered and approved the Unaudited Standalone and Consolidated Financial Results for the quarter and half year ended September 30, 2022. In this regard, kindly find enclosed the following:

- 1. Unaudited Consolidated Financial Results along with Independent Auditor's Review Report issued by the Statutory Auditors of the Company for the quarter and half year ended September 30, 2022.
- Unaudited Standalone Financial Results along with Independent Auditor's Review Report issued by the Statutory Auditors of the Company for the quarter and half year ended September 30, 2022.
- 3. A copy of Press Release and Investors Presentation on Unaudited Standalone and Consolidated Financial Results for the quarter and half year ended September 30, 2022.

The Board Meeting commenced at 05:30 p.m. and concluded 08:10 p.m.

Thanking you,

Yours faithfully, For Sequent Scientific Limited

Krunal Shah Company Secretary & Compliance Officer

Encl.: A/a

SeQuent Scientific Limited

Registered Office: 301, 3rd Floor, Dosti Pinnacle, Plot No. E7, Road No. 22, Wagle Industrial Estate, Thane (W), Mumbai - 400604, Maharashtra, India Tel No.: +91-22-4111-4777 | CIN: L99999MH1985PLC036685

Website: http://www.sequent.in I Email Id: investorrelations@sequent.in



Independent Auditor's Review Report on the Quarterly and Year to Date Unaudited Consolidated Financial Results of the Company Pursuant to the Regulation 33 of the SEBI (Listing Obligations and Disclosure Requirements) Regulations, 2015, as amended

Review Report to The Board of Directors Sequent Scientific Limited

- 1. We have reviewed the accompanying Statement of Unaudited Consolidated Financial Results of Sequent Scientific Limited (the "Holding Company") and its subsidiaries (the Holding Company and its subsidiaries together referred to as "the Group") for the quarter ended September 30, 2022 and year to date from April 1, 2022 to September 30, 2022 (the "Statement") attached herewith, being submitted by the Holding Company pursuant to the requirements of Regulation 33 of the SEBI (Listing Obligations and Disclosure Requirements) Regulations, 2015, as amended (the "Listing Regulations").
- 2. The Holding Company's Management is responsible for the preparation of the Statement in accordance with the recognition and measurement principles laid down in Indian Accounting Standard 34, (Ind AS 34) "Interim Financial Reporting" prescribed under Section 133 of the Companies Act, 2013 as amended, read with relevant rules issued thereunder and other accounting principles generally accepted in India and in compliance with Regulation 33 of the Listing Regulations. The Statement has been approved by the Holding Company's Board of Directors. Our responsibility is to express a conclusion on the Statement based on our review.
- 3. We conducted our review of the Statement in accordance with the Standard on Review Engagements (SRE) 2410, "Review of Interim Financial Information Performed by the Independent Auditor of the Entity" issued by the Institute of Chartered Accountants of India. This standard requires that we plan and perform the review to obtain moderate assurance as to whether the Statement is free of material misstatement. A review of interim financial information consists of making inquiries, primarily of persons responsible for financial and accounting matters, and applying analytical and other review procedures. A review is substantially less in scope than an audit conducted in accordance with Standards on Auditing and consequently does not enable us to obtain assurance that we would become aware of all significant matters that might be identified in an audit. Accordingly, we do not express an audit opinion.

We also performed procedures in accordance with the Circular No. CIR/CFD/CMD1/44/2019 dated March 29, 2019 issued by the Securities and Exchange Board of India under Regulation 33(8) of the Listing Regulations, to the extent applicable.

- 4. The Statement includes the results of the entities mentioned in Annexure I to the auditor's review report.
- 5. Based on our review conducted and procedures performed as stated in paragraph 3 above and based on the consideration of the review reports of other auditors referred to in paragraph 6 below, nothing has come to our attention that causes us to believe that the accompanying Statement, prepared in accordance with recognition and measurement principles laid down in the aforesaid Indian Accounting Standards ('Ind AS') specified under Section 133 of the Companies Act, 2013, as amended, read with relevant rules issued thereunder and other accounting principles generally accepted in India, has not disclosed the information required to be disclosed in terms of the Listing Regulations, including the manner in which it is to be disclosed, or that it contains any material misstatement.
- 6. The accompanying Statement includes the unaudited interim financial results and other financial information, in respect of:
 - fourteen subsidiaries, whose unaudited interim financial results include total assets of Rs. 146,063 lakhs as at September 30, 2022, total revenues of Rs 24,852 lakhs and Rs 49,824 lakhs, total net loss after tax of Rs. 760 lakhs and Rs. 1,114 lakhs, total comprehensive loss of Rs. 510 lakhs and Rs. 3,795 lakhs, for the quarter ended September 30, 2022 and the period ended on that date respectively, and net cash outflows of Rs. 718 lakhs for the period from April 1, 2022 to September 30, 2022, as considered in the Statement which have been reviewed by their respective independent auditors.



SRBC&COLLP

Chartered Accountants

The independent auditor's reports on interim financial results and other financial information of these entities have been furnished to us by the Management and our conclusion on the Statement, in so far as it relates to the amounts and disclosures in respect of these subsidiaries is based solely on the report of such auditors and procedures performed by us as stated in paragraph 3 above.

Certain of these subsidiaries are located outside India whose financial results and other financial information have been prepared in accordance with accounting principles generally accepted in their respective countries and which have been reviewed by other auditors under generally accepted auditing standards applicable in their respective countries. The Holding Company's management has converted the financial results of such subsidiaries located outside India from accounting principles generally accepted in India. We have reviewed these conversion adjustments made by the Holding Company's management. Our conclusion in so far as it relates to the balances and affairs of such subsidiaries located outside India is based on the report of other auditors and the conversion adjustments prepared by the management of the Holding Company and reviewed by us.

- 7. The accompanying Statement includes unaudited interim financial results and other unaudited financial information in respect of:
 - Three subsidiaries, whose interim financial results and other financial information reflect total assets of Rs 595 lakhs as at September 30, 2022 and total revenues of Rs 269 lakhs and Rs 512 lakhs, total net loss after tax of Rs. 7 lakhs and Rs. 45 lakhs, total comprehensive loss of Rs. 26 lakhs and Rs. 92 lakhs, for the quarter ended September 30, 2022 and the period ended on that date respectively and net cash outflows of Rs. 25 lakhs for the period from April 1, 2022 to September 30, 2022.

The unaudited interim financial results and other unaudited financial information of these subsidiaries have not been reviewed by any auditors and have been approved and furnished to us by the Management and our conclusion on the Statement, in so far as it relates to the affairs of these subsidiaries is based solely on such unaudited interim financial results and other unaudited financial information. According to the information and explanations given to us by the Management, these interim financial results and other financial information are not material to the Group.

Our conclusion on the Statement in respect of matters stated in para 6 and 7 above is not modified with respect to our reliance on the work done and the reports of the other auditors and the financial results/financial information certified by the Management.

For S R B C & CO LLP Chartered Accountants ICAI Firm registration number: 324982E/E300003

Anil Jobanputra Partner Membership No.: 110759

UDIN: 22110759BCJJHU7356

Place: Mumbai Date: November 7, 2022





Chartered Accountants

Annexure 1 to Auditor's review report

Name of the Holding Company

1. Sequent Scientific Limited

Including its following wholly-owned subsidiaries:

- 2. Alivira Animal Health Limited, India
- 3. Sequent Research Limited

Including its following subsidiary:

4. Alivira Animal Health Limited, Ireland

Including its following subsidiaries and sub subsidiaries:

- 5. Comercial Vila Veterinaria De Lleida S.L.
- 6. Laboratorios Karizoo, S.A.
- 7. Phytotherapic Solutions S.L.
- 8. Vila Viña Participacions, S.L.
- 9. Alivira Saude Animal Ltda
- 10. Alivira Saude Animal Brasil Participacoes Ltda
- 11. Evanvet Distribuidora De Produtos Veterinarios Ltda
- 12. Provet Veteriner Ürünleri San. Ve Tic. A. Ş.
- 13. Topkim Topkapi Ilaç premiks Sanayi Ve Ticaret A.Ş.
- 14. Laboratorios Karizoo, S.A. de C.V. (Mexico)
- 15. Alivira Animal Health UK Limited
- 16. Alivira France S.A.S
- 17. Alivira Italia S.R.L.
- 18. Alivira Animal Health USA LLC
- 19. Fendigo BV
- 20. Nourrie Saude e Nutricao Animal Ltda (amalgamated with Alivira Saude Animal Ltda on 1st July 2022)
- 21. N-Vet AB
- 22. Bremer Pharma GmbH
- 23. Fendigo SA



Sequer 1T Fre v ing in tills

SEQUENT SCIENTIFIC LIMITED CIN: L99999MH1985PLC036685 STATEMENT OF UNAUDITED CONSOLIDATED FINANCIAL RESULTS FOR THE QUARTER AND SIX MONTHS ENDED 30 SEPTEMBER 2022

⊢	STATEMENT OF UNAUDITED CONSOLIDATED FINANC			1	1	1	(₹ in Lakh
Sr		3 months ended 30-Sep-2022	Preceding 3 months ended 30-Jun-2022	Corresponding 3 months ended in previous period 30-Sep-2021	Year to date for current period ended 30-Sep-2022	Corresponding year to date for previous period 30-Sep-2021	Previous yea ended 31-Mar-2022
		Unaudited	Unaudited Restated (Refer Note 6)	Unaudited	Unaudited	Unaudited	Audited Restated (Refer Note 6)
1	Revenue from operations	33,760,70	34,132.10	35,055.10	67,892,80	67,106,00	141,281.6
Ш	Otherincome	91,10	87,90	73,70	179.00	340,70	1,084,5
111	Total income (I+II)	33,851,80	34,220.00	35,128.80	68,071.80	67,446.70	142,366,1
IV	Expenses (a) Cost of materials consumed	16,402,20	17 010 00	10,000,50			
	(b) Purchases of stock-in-trade	3,215,80	17,912,80	16,082,50	34,315.00	32,961.00 8,802.20	67,052,20
	(c) Changes in inventories of finished goods, work-in-progress and stock-in-trade	170,70	3,610.20	4,437.40	6,826,00		17,188.90
	(d) Employee benefits expense	6,245.50	(1,852.60) 6,449,10	(478.80) 6,226,50	(1,681,90) 12,694,60	(5,094.60) 12,790.70	(4,941.50
	(e) Finance costs	812.10	680.10	326.30	1,492.20	628.60	23,136,8 1,577,4
	(f) Depreciation and amortisation expenses (Refer note 6)	1,338,40	1,393.00	1,320,70	2,731.40	2,578,10	5,154,1
	(g) Other expenses	7,105,40	7,399.80	6,819.70	14,505.20	13,663.30	
	(h) Net Monetary loss on Hyperinflation economy (Refer note 4)	334.10	401.20	0,019,70	735,30	13,003,30	27,905,20
	Total expenses (IV)	35,624.20	35,993.60	34,734.30	71,617.80	66,329.30	137,073.10
/	Profit / (loss) before tax and exceptional items (III-IV)	(1,772.40)	(1,773.60)	394.50	(3,546.00)	1,117.40	5,293.00
/1	Exceptional item (Refer note 5)		(319,80)	÷	(319.80)		
11	Profit / (loss) before tax (V-VI)	(1,772.40)	(2,093.40)	394.50	(3,865.80)	1,117,40	5,293.00
111	Tax expense						
	(a) Current tax	418.00	(4.70)	413.40	413.30	901.50	2,572,80
	(b) Deferred tax (Refer Note 6)	(1,711,40)	(556.70)	(57.30)	(2,268,10)	(87.30)	(553.20
	(c) Adjustment of tax pertaining to earlier period	(34,90)	1	(1,343.60)	(34,90)	(1,343.60)	(1,203.00
	Total tax expense (VIII)	(1,328.30)	(561.40)	(987.50)	(1,889.70)	(529.40)	816.60
¢	Profit / (loss) after tax (VII-VIII)	(444,10)	(1,532.00)	1,382,00	(1,976.10)	1,646.80	4,476.40
(Other comprehensive income / (expense)						
	Items that will not be reclassified to profit or loss	0000000					
	(a) Re-measurement gain / (loss) on defined benefits plans	(19.60)	10.50	4.80	(9.10)	7.60	1_40
	(b) Fair value gain / (loss) from investment in equity instruments	298.00	(1,724.40)	(468,10)	(1,426.40)	1,143.40	(4,006.70
	(c) Income tax relating to items that will not be reclassified to profit or loss	(153.20)	(2.90)		(156_10)		(1.60
	(d) Deferred tax relating to items that will not be reclassified to profit or loss Items that will be reclassified to profit or loss	168 70	201.60	54,30	370 30	(135.40)	451.20
	(a) Exchange differences on translation of foreign operations	(4 000 00)	(004 70)	1010100	00000000000		
		(1,300.80)	(981.70)	(910.60)	(2,262.50)	(923.70)	(6,058.00
	(b) Exchange differences on net investment in foreign operations	(574.00)	(718.70)	(357.40)	(1,292,70)	65.50	(1,252.30
1	Total other comprehensive income / (expense) (net of tax)	(1,580.90)	(3,215.60)	(1,677.00)	(4,796.50)	157.40	(10,866.00
Ē	Total comprehensive income / (expense), net of tax (IX+X)	(2,025.00)	(4,747.60)	(295.00)	(6,772,60)	1,804.20	(6,389.60
	Profit / (loss) attributable to:						
	- Owners of the Company	(375.00)	(1,496.60)	1,430,00	(1,871.60)	1,517,30	4,095.50
	- Non-controlling interest	(69,10)	(35.40)	(48.00)	(104.50)	129.50	380,90
	Other comprehensive income / (expense) attributable to:						
	-Owners of the Company	(1,533,50)	(3,174.50)	(1,609.50)	(4,708.00)	149,40	(10,837 50
1	Non-controlling interest	(47,40)	(41.10)	(67.50)	(88.50)	8.00	(28,50)
J	Total comprehensive income / (expense) attributable to:						
	 Owners of the Company Non-controlling interest 	(1,908.50) (116.50)	(4,671.10) (76.50)	(179.50) (115.50)	(6,579,60) (193.00)	1,666,70 137,50	(6,742.00) 352.40
	Equity share capital (face value of ₹ 2 each) Other equity	4,988.70	4,988.70	4,967.40	4,988_70	4,967,40	4,967.40 64,242.40
	Earnings per equity share: (face value of ₹ 2 each) (not annualised) (1) Basic (in ₹) (2) Diluted (in ₹)	(0_15) (0_15)	(0.60) (0.60)	0,58 0.57	(0.75) (0.75)	0.61 0.61	1.65 1.63
	See accompanying notes to the unaudited consolidated financial results						





SEQUENT SCIENTIFIC LIMITED

CIN: L99999MH1985PLC036685

UNAUDITED CONSOLIDATED BALANCE SHEET AS AT 30 SEPTEMBER 2022

Sr. No.	Particulars	As at 30-Sep-2022	As at 31-Mar-2022
		Unaudited	Audited Restated
(A)	ASSETS		(Refer Note 6
1	Non-current assets		
(a)	Property, plant and equipment (Refer note 6)	21,783,40	22,096,1
b)	Right-of-Use assets (ROU)	9,374,50	9,647.7
c)	Capital work-in-progress	4,492.10	881.3
d)	Goodwill (Refer note 6)	23,169,20	18,078.4
e)	Other intangible assets (Refer note 6)	6,333.10	6,621.9
f)	Intangible assets under development	303.30	281.9
g)	Financial assets		
	(i) Investments	0,50	3,679.1
	(ii) Other financial assets	1,557.80	1,082,9
1)	Deferred tax assets (net)	3,761.20	2,919.8
i)	Income tax assets (net)	1,187.30	1,048.2
j)	Other non-current assets	314.20	89.7
	Total non-current assets	72,276.60	66,427.0
2	Current assets		
	Inventories Financial assets	37,164,30	34,797.4
· .	(i) Investments		
	(ii) Trade receivables	13.20	143.7
	(iii) Cash and cash equivalents	30,916,20	32,924_1
	(iv) Bank balances other than (iii) above	3,895.10	5,749.6
	(v) Loans	189,80 26,40	175.70
- 1	(vi) Other financial assets	81.60	25,20 117,10
	Income tax assets (net)	245.50	76,90
	Other current assets	4,533.20	4,660,40
′ I	Total current assets	77,065.30	78,670.10
	Total Assets	149,341.90	145,097.10
)	EQUITY AND LIABILITIES		
	Equity	1 1	
	Equity share capital	4,988.60	4,967.40
	Other equity (Refer note 6)	68,765.80	64,242,40
- 14	Non-controlling interest	4,434.30	4,800.60
	Total equity	78,188.70	74,010.40
12	labilities		
	Non-current liabilities	1 1	
	Financial Liabilities		
- L.	i) Borrowings	15,167.60	12,245.50
	ii) Lease liabilities	3,950.90	4,185.20
	iii) Others	15.00	161.00
	Provisions	1,623.50	1,638.20
- 1.2	Deferred tax liabilities (net) (Refer Note 6)	445.80	1,577.00
	Other non-current liabilities Total non-current liabilities	49.40	67.70
ľ	oral non-current habilities	21,252.20	19,874.60
- U.	Current liabilities		
- I.C			
- 1 C) Borrowings	22,972.20	19,243.60
	i) Lease liabilities	652.60	815.70
	ii) Trade payables v) Other financial liabilities	21,817.70	25,804,50
1.	v) Other financial liabilities	1,324.00	2,081.50
	rovisions urrent tax liabilities (net)	657.30	730.50
	ther current liabilities	766.40	823.40
1.00	otal current liabilities	1,710.80	1,712.90
1	otal Equity and Liabilities	49,901.00	51,212.10
1.1			



Sequent Proven Ability in Life Sciences

SEQUENT SCIENTIFIC LIMITED CIN: L99999MH1985PLC036685

UNAUDITED CONSOLIDATED STATEMENT OF CASH FLOW FOR THE SIX MONTHS ENDED 30 SEPTEMBER 2022

Particulars	Six months ended	Six months ended
	30-Sep-2022	30-Sep-2021
Cash flow from operating activities	Unaudited	Unaudited
Net profit / (loss) before tax and exceptional items	(3,865.80)	1,117.4
Adjustments for:		
Depreciation and amortisation expenses	2,731.40	2,578.1
Unrealised forex (gain) / loss (net)	380.80	(113.5
Bad trade receivables written off	33.50	4.3
Bad loans and advances written off	*	7.2
Allowance for doubtful trade receivables provided / (written back)	102.10	34.9
Finance costs	1,492.20	628,6
Dividend income	(0.10)	(16.6)
Interest income	(29.10)	(31.50
(Profit) / loss on sale of property, plant and equipment (net)	(4.10)	8.30
Gain on sale of investments	(5.00)	(30.70
Fair value gain on financial instruments at fair value through profit or loss	(0.00)	(1.40
Property, plant and equipment written off	5.40	(1
Exceptional Items	319.80	-
Hyperinflation Impact	897.80	
		0.050.00
Expenses pertaining to share-based payment to employees Operating profit before working capital changes	1,897.10	3,059,20
Changes in working capital	3,956.00	7,244.30
(Increase) / decrease in trade receivables, loans and advances and other assets	66.10	1 901 60
(Increase) / decrease in inventories	(2,806.10)	1,821.60 (6,297.50
(Increase) / decrease in margin money and unpaid dividend accounts	(2,000,10)	(0,237.30
Increase / (decrease) in trade payables, other payables and provisions	(5,047.20)	(475.20
let changes in working capital	(7,801.30)	(4,939.80
cash generated from / (used in) operations	(3,845.30)	2,304.50
Income taxes paid (net)	(905.50)	(1,175.10
let cash generated from / (used in) operating activities (A)	(4,750.80)	1,129.40
Cash flow from investing activities:		
Purchase of property, plant and equipment and intangible assets	(4,118.80)	(1,643.80
Proceeds from disposal of property, plant and equipment and intangible assets	93.00	49.40
Proceeds from sale of long term investments	2,252.80	
(Purchase) / sale of current investments (net)	116.20	352,60
Interest received	30.10	33.40
Dividend received	(1.60)	14.90
Consideration paid on acquisition of new subsidiary company et cash generated from / (used in) investing activities (B)	(1,544.00) (3,172.30)	(1 102 50)
	(5,172.50)	(1,193.50)
ash flow from financing activities Proceeds from stock options exercised by employees		
Proceeds from long-term borrowings	5 794 99	37.50
Payment of lease liabilities	5,734.00	457.60
Repayment of long-term borrowings	(375.40)	(290.40)
Proceeds from / (repayment of) short-term borrowings (net)	(1,387.10) 3,463.30	(1,393.80) 3,981.00
Interest and other borrowing cost paid	(1,338.90)	(539.80)
Dividend distribution to Non-controlling interest (NCI)	(27.30)	(157.10)
Dividends paid	(27,00)	(1,234.40)
et cash generated from / (used in) financing activities (C)	6,068.60	860.60
Net increase / (decrease) in cash and cash equivalents during the period (A+B+C)	(1,854.50)	796.50
Cash and cash equivalents at beginning of the period	5,749.60	5,374.40
Cash and cash equivalents at end of the period	3,895.10	6,170.90



Sequent
Proven Ability In Life Sciences
OF OUT NT O OFFICIAL INTERD

SEQUENT SCIENTIFIC LIMITED CIN: L999999MH1985PLC036685

Notes:

1. The above unaudited consolidated financial results have been reviewed by the Audit Committee and approved by the Board of Directors at its meeting held on 07 November 2022.

2. As the Board of Directors monitors the business activity as a single segment viz. Pharmaceuticals, the financial results are reflective of the disclosure requirements of Ind AS 108 - Operating Segments.

12111-0	Contraction of the second	10.04	1000 Contract of the second second	Aug. 2017 (1999) (2017)
3. 1	nformation	on	Standalone	Results:

Financial Results for the year ended 31 March 2022

(Th Lakio)						
Particulars	3 months ended 30-Sep-2022	Preceding 3 months ended 30-Jun-2022	Corresponding 3 months ended in previous period 30-Sep-2021	Year to date for current period ended 30-Sep-2022	Corresponding year to date for previous period 30-Sep-2021	Previous year ended 31-Mar-2022
	Unaudited	Unaudited	Unaudited	Unaudited	Unaudited	Audited
Revenue from operations	5,423,10	6,486.00	5,010,50	11,909,10	9,676_20	21,962,60
Profit / (loss) before tax	(567,70)	115.50	301.00	(452,20)	213 70	1,569.00
Profit / (loss) after tax	(405.00)	84.00	428.72	(321.00)	367.80	1,479.90
Total comprehensive income / (expense), (net of tax)	(94.58)	(1,436,16)	14.96	(1,530,74)	1,377.74	(2 051 80)

4. The Group has applied IND AS 29 'Accounting for Hyperinflationary economies' on Turkish subsidiaries, since the Turkish Lira is a functional currency of these subsidiaries in Turkey which is a hyperinflationary economy. In preparing the consolidated financial results for the quarter and six months ended 30 September 2022, the non-monetary assets (includes goodwill, property, plant and equipment, etc), liabilities, owner's equity and statement of profit and loss of the accessid subsidiaries have been restated to the measuring unit current as on the reporting date by applying general price index of the Turkish economy. Considering that the presentation currency of consolidated financial results is INR, the restatement of comparative figures in consolidated financial results is not required. The impact of said restatements till 31 March 2022 of aforesaid subsidiaries has been considered in the opening retained earnings as at 01 April 2022.

5, Exceptional Item represents estimated loss of book value of assets (Property, Plant and Equipment and Inventory) amounting to ₹ 319,80 lakhs due to an incident of fire at Company's wholly owned subsidiary Alivira Animal Health Limited's (Alivira) API facility in Visakhapatnam on 07 May 2022, The manufacturing activities were temporarily disrupted and is currently operating under normalcy, Alivira has submitted the insurance claim and the same is under process with Insurance Company.

6. The Group, through its wholly owned subsidiary Alivira Saúde Animal Ltda, Brazil (formerly known as Evance Saude Animal Health Ltda) has acquired 100% equity in Nourrie Saúde e Nutrição Animal Ltda (Nourrie) on 28 February 2022 vide "Quota Purchased and Sale and Other Covenient" agreement, for a consideration of ₹ 3,937.80 lakhs (BRL 270 lakhs). Consequently, the Group has consolidated the financial statement of the said Company with effect from 28 February 2022. As the measurement period was on going, the group had provisionally recognised assets and liabilities: The Purchase Price Allocation (PPA) has been finalised in the current quarter and consequently the financial results for the comparative periods are restated in accordance with Ind AS 103 Business Combination" as under:

		(₹ in Lakhs)
Particulars	Final PPA	Provisional PPA
Goodwill	1,937.72	2,352.90
Intangible assets	2,583.43	1,338.90
Deferred tax liability	(912.70)	÷.
Net assets	329,35	246_00
Total	3,937.80	3,937,80

ccordingly the aforesaid line items in the Consolidated Balance sheet and Statement of Profit & Loss for the year ended 31 March 2022 have been restated as below.					
Particulars	Restated as on 31	Impact	Reported as on 31		
	March 2022	inipact	March 2022		
Property, Plant and Equipment	22,096.10	90.80	22,005.30		
Goodwill	18,078.40	(452.40)	18,530.80		
Other intangible assets	6,621_90	1,309.20	5,312,70		
Deferred tax liability	1,577.00	978,50	598,50		
Other Equity	64,242_40	(30.90)	64,273,30		

Particulars	Restated as on 31 March 2022	Impact	Reported as on 31 March 2022
Depreciation and amortisation expenses	5,154.10	45,60	5,108.50
Profit / (loss) before tax	5,293 00	(45.60)	5,338,60
Profit / (loss) after tax	4,476.40	(29.60)	4,506.00

Financial Results for the quarter ended 50 June 2022			
Particulars	Restated as on 30 June 2022	Impact	Reported as on 30 June 2022
Depreciation and amortisation expenses	1,393.00	136.80	1,256,20
Profit / (loss) before tax	(2,093 40)	(136.80)	(1,956.60)
Profit / (loss) after tax	(1,532.00)	(91.40)	(1,440.60)

During the current quarter (effective 01 July 2022), Nourrie has been amalgamated with Alivira Saúde Animal Ltda, Brazil (wholly-owned subsidiary of the Company) and accordingly amortisation of intangible assets and goodwill generated on the amalgamation will be admissible expenditure under local Income tax laws. Consequently, deferred tax income/ asset amounting to ₹ 1,203.10 lakhs has been recognized.

7. The Board of Directors, at its meeting held today, has approved the acquisition of 100% equity shares in Tineta Pharma Private Limited (TPPL) (a Company incorporated in India and in the business of animal health and therapeutic formulations) for a total consideration of ₹21,800 lakhs comprising a cash component of ₹15,300 lakhs, the balance of ₹6,500 lakhs being discharged through equity shares in the Company, to be allotted on preferential basis to the shareholders in TPPL as per a share swap ratio determined by a registered valuer. Pursuant to the Board approval, the Company has today entered into a Share Purchase Agreement with the shareholders of TPPL.

8. The previous period figures have been regrouped / reclassified wherever necessary to conform to current period's presentation



For SeQuent Scientific Limited ajaram Narayanan Managing Director

It in Lables

Thane, 07 November 2022

Ŀ.



12th Floor, The Ruby 29 Senapati Bapat Marg Dadar (West) Mumbai - 400 028, India

Tel: +91 22 6819 8000

Independent Auditor's Review Report on the Quarterly and Year to Date Unaudited Standalone Financial Results of the Company Pursuant to the Regulation 33 of the SEBI (Listing Obligations and Disclosure Requirements) Regulations, 2015, as amended

Review Report to The Board of Directors Sequent Scientific Limited

- 1. We have reviewed the accompanying statement of unaudited standalone financial results of Sequent Scientific Limited (the "Company") for the quarter ended September 30, 2022 and year to date from April 1, 2022 to September 30, 2022 (the "Statement") attached herewith, being submitted by the Company pursuant to the requirements of Regulation 33 of the SEBI (Listing Obligations and Disclosure Requirements) Regulations, 2015, as amended (the "Listing Regulations").
- 2. The Company's Management is responsible for the preparation of the Statement in accordance with the recognition and measurement principles laid down in Indian Accounting Standard 34, (Ind AS 34) "Interim Financial Reporting" prescribed under Section 133 of the Companies Act, 2013 as amended, read with relevant rules issued thereunder and other accounting principles generally accepted in India and in compliance with Regulation 33 of the Listing Regulations. The Statement has been approved by the Company's Board of Directors. Our responsibility is to express a conclusion on the Statement based on our review.
- 3. We conducted our review of the Statement in accordance with the Standard on Review Engagements (SRE) 2410, "Review of Interim Financial Information Performed by the Independent Auditor of the Entity" issued by the Institute of Chartered Accountants of India. This standard requires that we plan and perform the review to obtain moderate assurance as to whether the Statement is free of material misstatement. A review of interim financial information consists of making inquiries, primarily of persons responsible for financial and accounting matters, and applying analytical and other review procedures. A review is substantially less in scope than an audit conducted in accordance with Standards on Auditing and consequently does not enable us to obtain assurance that we would become aware of all significant matters that might be identified in an audit. Accordingly, we do not express an audit opinion.
- 4. Based on our review conducted as above, nothing has come to our attention that causes us to believe that the accompanying Statement, prepared in accordance with the recognition and measurement principles laid down in the aforesaid Indian Accounting Standards ('Ind AS') specified under Section 133 of the Companies Act, 2013 as amended, read with relevant rules issued thereunder and other accounting principles generally accepted in India, has not disclosed the information required to be disclosed in terms of the Listing Regulations, including the manner in which it is to be disclosed, or that it contains any material misstatement.

For S R B C & CO LLP Chartered Accountants ICAI Firm registration number: 324982E/E300003

per Anil Jobanputra Partner Membership No.: 110759 UDIN: 22110759BCJJWU3993

Place: Mumbai Date: November 7, 2022



Sequent Proven Ablilte in Life Sciences

SEQUENT SCIENTIFIC LIMITED CIN: 199999MH1985PLC036685 STATEMENT OF UNAUDITED STANDALONE FINANCIAL RESULTS FOR THE QUARTER AND SIX MONTHS ENDED 30 SEPTEMBER 2022

	STATEMENT OF UNAUDITED STANDALONE FINA	VGAL RESULTS I	OR THE QUART	ER AND SIX MONTH	15 ENDED 30 SEP	IEMBER 2022	(₹ in lakhs)
Sr. No	Particulars	3 months ended 30-Sep-2022	3 months ended 30-June-2022	Corresponding 3 months ended in previous period 30-Sep-2021	Year to date for current period ended 30-Sep- 2022	Corresponding year to date for previous period 30 Sep 2021	Previous year ended 31- Mar-2022
		Unaudited	Unaudited	Unaudited	Unaudited	Unaudited	Audited
	Revenue from operations	5,423.10	6,486.00	5,010.50	11,909.10	9,676.20	21,962.60
	Other income	672.60	588.00	1,041.10	1,260.60	1,617.40	2,764.30
10	Total income (I+II)	6,095.70	7,074.00	6,051.60	13,169.70	11,293.60	24,726.90
١V	Expenses			1 1			
	(a) Cost of materials consumed	2,373.60	4,025.90	3,127.90	6,399.50	6,278.40	12,400.68
	(b) Purchases of stock-in-trade		159,30	71.30	159.30	91.90	438.22
	(c) Changes in inventories of finished goods, work-in-progress and stock-in-trade	958,90	(398.20)	(879.00)	560.70	(2,497,10)	(1,973.30)
	(d) Conversion and processing charges	658,30	697,90	1,067.50	1,356.20	2,226.80	3,757,50
	(e) Employee benefits expenses	922,30	952.20	1,034.20	1,874.50	2,162.50	2,738,20
	(f) Finance costs	57.50	35,40	27.90	92.90	44,60	161,00
	(g) Depreciation and amortisation expenses	224.90	238.10	254.00	463.00	484.80	959.30
	(h) Other expenses	1,467.90	1,247.90	1,046.80	2,715.80	2,288,00	4,676.30
	Total expenses (IV)	6,663.40	6,958.50	5,750.60	13,621.90	11,079.90	23,157.90
v	Profit / (loss) before tax (III-IV)	(567.70)	115.50	301.00	(452.20)	213.70	1,569.00
VI	Tax expense / (credit)						
	(a) Current tax	(19.01)	21.00	15.78	1.99	-	251.20
	(b) Deferred tax	(143,69)	10.50	61.30	(133,19)	50.70	52,00
	(c) Adjustment of income tax relating to earlier periods		-	(204.80)	-	(204.80)	(214,10)
	Total tax expense / (credit) (VI)	(162.70)	31.50	(127.72)	(131.20)	(154.10)	89.10
VII	Profit / (loss) after tax (V-VI)	(405.00)	84.00	428.72	(321.00)	367.80	1,479.90
VIII	Other comprehensive income / (expense) Items that will not be reclassified to profit or loss (a) Re-measurements gain / (loss) on defined benefits plans (b) Fair value gain / (loss) from investment in equity instruments (c) Income tax relating to items that will not be reclassified to profit or loss	3.90 298.00 (160.11)	2.60 (1,724.40)	(468.10)	6.50 (1,426.40) (160.11)	(1.10) 1,143,40	10.50 (4,006.70)
	(d) Deferred tax relating to items that will not be reclassified to profit or loss	168_63	201,64	54.34	370.27	(132.36)	464,50
	Total other comprehensive income / (expense) (net of tax)	310.42	(1,520.16)	(413.76)	(1,209.74)	1,009.94	(3,531.70)
IX	Total comprehensive income / (expense), net of tax (ViI+VIII)	(94.58)	(1,436.16)	14.96	(1,530,74)	1,377.74	(2,051.80)
X XI	Equity share capital (face value of ₹ 2 each) Other equity	4,988.70	4,988.70	4,967.40	4,988.70	4,967.40	4,967_40 99,141_41
XII	Earnings per equity share: (face value of ₹ 2 each) (not annualised) (1) Basic (in ₹) (2) Diluted (in ₹) See accompanying notes to unaudited standalone financial results	(0.16) (0.16)	0,03 0.03	0.17 0.17	(0.16) (0.16)	0.15 0.15	0.60 0.59

A.



Sequent

SEQUENT SCIENTIFIC LIMITED CIN: L99999MH1985PLC036685 UNAUDITED STANDALONE BALANCE SHEET AS AT 30 SEPTEMBER 2022

Sr. No.	Particulars	As at 30-Sept-2022	<i>(₹ in Lakhs)</i> As at 31-Mar-2022
		Unaudited	Audited
A	ASSETS		
T	Non-current assets		
(a)	Property plant and equipment	4,248.90	4,408,70
(b)	Right-of-use assets (ROU)	2,228.80	2,213.30
(c)	Capital work-in-progress	434.20	140.20
(d)	Intangible assets	33.70	68.30
(e)	Financial assets		
	(i) Investments		00 400 00
	(a) Investments in subsidiaries	62,801.30	62,169.20
	(b) Other investments	0.50	3,677.90
	(ii) Loans	27,706.50	23,849.60
	(iii) Other financial assets	268,80	70.50
(f)	Deferred tax assets (net)	1,106.60	603.10 559.50
(g)	Income tax assets (net)	539,60 82.30	76.80
(h)	Other non-current assets		
	Total non-current assets	99,451.20	97,837.10
ll (a)	Current assets Inventories	6.086.10	6,799.40
	Financial assets	0,000.10	0,700.40
b)		13.20	13.80
	(i) Investments (ii) Trade receivables	4,756.70	5,241.70
	(ii) Cash and cash equivalents	20.60	1,279.60
	(iv) Bank balances other than (iii) above	9.40	9,20
	(v) Loans	5.50	3.00
	(v) Other financial assets	4.50	33.40
c)	Other current assets	1,337.60	1,206.00
0)	Total current assets	12,233.60	14,586.10
	Total assets	111,684.80	112,423.20
в	EQUITY AND LIABILITIES		
I I	Equity		
(a)	Equity share capital	4,988.70	4,967.40
b)	Other equity	99,486.70	99,141.41
	Total equity	104,475.40	104,108.81
	Liabilities		
	Non-current liabilities		
	Financial liabilities	70.40	00.70
	(i) Lease liabilities	79.10	62.70
	(ii) Other Financial liabilities	15.00	15.00 181.30
o)	Provisions	187.50 281.60	259.00
	Total non-current liabilities	281.60	255.00
	Current liabilities		
	Financial liabilities	0 404 00	1,550.00
	(i) Borrowings	2,184.20	
	(ii) Lease liabilities	101.30	72.70
	(iii) Trade payables	614.35	778.98
	Total outstanding dues of micro enterprises and small enterprises Total outstanding dues of creditors other than micro enterprises and small enterprises	3,529.05	4,976.91
	Total outstanding dues of creditors other than micro enterprises and small enterprises	207.00	4,970.97
	(iv) Other financial liabilities	92.10	168.50
· I	Provisions Current tax liabilities (not)	60.80	61.40
′ I	Current tax liabilities (net)	139.00	364.80
I) *	Other current liabilities Total current liabilities	6,927.80	8,055.39
· I			
1	Total liabilities	7,209.40	8,314.39
1	Total liabilities		
ĺ	Total liabilities Total equity and liabilities	7,209.40	8,314.39

Sequent Proven Ability in Life Sciences SEQUENT SCIENTIFIC LIMITED CIN: L99999MH1985PLC036685 UNAUDITED STANDALONE CASH FLOW STATEMENT FOR THE SIX MONTHS ENDED 30 SEPTEMBER 2022

Particulars	Six months ended 30-Sep-2022	<i>(₹ in Lakhs)</i> Six months ended 30-Sep-2021
	Unaudited	Unaudited
Cash flows from operating activities		
Net profit / (loss) before tax and exceptional items	(452.20)	213.70
Adjustments for:	10000000	
Depreciation and amortisation expenses	463.00	484,80
Unrealised forex gain (net)	-	(17.70
Finance costs	92.90	44.60
Dividend income	-	(457.60
Interest income	(956.20)	(871.30
Share-based payments to employees	537.75	1,028.60
Corporate guarantee commission	(80.39)	(24.20
Operating profit / (loss) before working capital changes	(395.14)	400.90
Changes in working capital	(000.11)	100.00
(Increase) / decrease in trade receivables, loans and advances and other assets	1,144,63	3,468.80
(Increase) / decrease in inventories	713.30	(2,755,50
(Increase) / decrease in margin money and unpaid dividend accounts	(0.20)	20.00
Increase / (decrease) in trade payables, other payables and provisions	(1,806.93)	신상 같은 영화 전 문화 1
Net changes in working capital		(1,373.60
Cash generated from / (used in) operations	50.80	(640.30
Income taxes paid (net)	(344.34)	(239.40
Net cash generated from / (used in) operating activities (A)	(275.53)	(80.70
ter bash generated non / (used in) operating activities (A)	(619.87)	(320.10)
Cash flows from investing activities		
Purchase of property, plant and equipments and intangible assets	(497.26)	(269.90)
Proceeds from disposal of property, plant and equipments and intangible assets		0.10
Proceeds from sale of long term investments	2,251,53	
Loan given to subsidiary company	(3,856.90)	2
Interest received	956.20	1.40
Dividend received	000.20	411.80
let cash generated from / (used in) investing activities (B)	(1,146.43)	143.40
cash flows from financing activities		
Proceeds from / (repayment of) short-term borrowings (net)	634,20	1,554,70
Payment of principal portion of lease liabilities	(34_00)	(41,00)
Proceeds from stock options exercised by employees	-	37.50
Interest and other borrowing cost paid	(92.90)	(30.50)
Dividend paid	· · · · ·	(1,234,40)
let cash generated from / (used in) financing activities (C)	507.30	286.30
let increase (decrease) in cash and cash equivalents during the period (A+B+C)	(1,259.00)	109.60
ash and cash equivalents at the beginning of the period	1,279.60	43,50
ash and cash equivalents at the end of the period	20.60	153.10
ee accompanying notes to unaudited standalone financial results		



	Sequent Proven Ability in Life Sciences
	SEQUENT SCIENTIFIC LIMITED
	CIN: L99999MH1985PLC036685
Note	25:
1	The above unaudited standalone financial results have been reviewed by the Audit Committee and approved by the Board of Directors at its meeting held on 07 November 2022.
2	As the Board of Directors monitors the business activity as a single segment viz. Pharmaceuticals, the financial results are reflective of the disclosure requirements of Ind AS 108 - Operating Segments.
3	The Board of Directors, at its meeting held today, has approved the acquisition of 100% equity shares in Tineta Pharma Private Limited (TPPL) (a Company incorporated in India and in the business of animal health and therapeutic formulations) for a total consideration of ₹ 21,800 lakhs comprising a cash component of ₹ 15,300 lakhs, the balance of ₹ 6,500 lakhs being discharged through equity shares in the Company, to be allotted on preferential basis to the shareholders in TPPL as per a share swap ratio determined by a registered valuer. Pursuant to the Board approval, the Company has today entered into a Share Purchase Agreement with the shareholders of TPPL.
4	The previous period figures have been regrouped/re-classified wherever necessary to conform to current period's presentation.
	Thane, 07 November 2022





SeQuent Announces Q2 FY23 Results

Revenues at ₹ 3,376 Million, Emerging Markets and India drive formulations growth Company to acquire 100% stake in Tineta Pharma Private Limited

Mumbai, November 07, 2022

SeQuent Scientific Limited (SeQuent) which has businesses across Animal Health (Alivira) & Analytical Services today announced its financial results for the period ended September 30th, 2022

Consolidated Financial Highlights

	Q2 FY23	Q2 FY22	H1 FY23	H1 FY22
Revenues	3,376	3,506	6,789	6,711
EBITDA (pre-ESOP)	150	342	351	700
EBITDA (pre-ESOP) %	4.4%	9.8%	5.2%	10.4%
EBITDA	51	197	161	398
EBITDA %	1.5%	5.6%	2.4%	5.9%

Detailed presentation on the performance forms part of this press release.

Commenting on the Company's performance, **Rajaram Narayanan, Managing Director** stated "Q2 FY23 has been challenging owing to macro environment headwinds, even though we continue to see strong performance in select markets. While the overall business grew 2.9% in constant currency terms, the reported revenue declined by 3.7% over Q2 FY22. EBITDA before ESOP costs stood at ₹ 150 Mn for Q2. Normalized margins (after one-time costs & currency impact) are trending upwards.

The API business was subdued due to slower revival in demand and delays in concluding a few contracts. Our efforts in developing strong partnerships with the Top 10 Animal Health global companies are yielding results and we are confident to restore momentum in this business. We continue to invest in API business across key projects and upgradation of our facilities. Our Mahad facility received the prestigious EcoVadis Sustainability Silver Medal and certificate, following on from the recent TÜV Nord ISO certifications for Environment, Health & Safety (EHS) in Q1, further validating our commitment to global EHS standards.

₹ in Millions

Our Formulations business grew by 14.8% on constant currency basis, driven by a strong performance in Emerging Markets and India. We continue to accelerate our efforts in these markets while simultaneously implementing profitability improvement initiatives in our businesses in Europe & Turkey. SeQuent's business model is robust, we continue to believe in it & are executing on key growth levers.

We are pleased to announce that we have signed a definitive agreement on 07 November 2022 to acquire 100% stake in Tineta Pharma Private Limited, a company incorporated in India. This acquisition, which is in line with our strategic priority to scale up India formulations business, will be EBITDA accretive and gives a significant boost to our SeQuent 2.0 plans.

While the business environment is challenging due to high input costs, currency deterioration in some markets and subdued demand, the company is undertaking multiple initiatives to prioritize growth segments, remain competitive on costs and deepen our engagement with customers. We continue to invest in capabilities and talent required to deliver our ambitious plans and are confident that our initiatives would create a sustainable, long-term advantage for the company as it returns to higher levels of profitable growth."

Earnings Call with Investors

The Company will conduct an Earnings call at **04:00 PM IST** on **Nov 08, 2022**, where the Management will discuss the Company's performance and answer questions from participants. To participate in this conference call, please dial the numbers provided below ten minutes ahead of the scheduled start time. The dial-in numbers for this call are **+91 22 6280 1263** or **+91 22 7115 8213**

About SeQuent Scientific Limited

SeQuent Scientific Limited (BSE-512529, NSE-SEQUENT) is India's largest and amongst the 'Top 20' global animal health companies, backed by global investment firm 'The Carlyle Group' as promoter. The company generated annual revenues of ~\$180 Mn in FY22 with ~2/3rd revenues from regulated markets. The company has 9 manufacturing facilities across Europe, Turkey, Brazil & India with the Vizag site being India's only USFDA approved dedicated veterinary API facility.

For details, feel free to contact:

Krunal Shah

Company Secretary Tel: +91 22 4111 4779 investorrelations@sequent.in

Abhishek Singhal Investor Relations Consultants <u>abhishek.s@sequent.in</u>

Registered Office

301/A, 'Dosti Pinnacle', Plot No. E7, Road No. 22, Wagle Industrial Area, Thane (W), Maharashtra, India CIN: L99999MH1985PLC036685 BSE Code: 512529 I NSE: SEQUENT

orientcapital A division of Link Intime India Pvt Ltd Nachiket Kale

nachiket.kale@linkintime.co.in | +91 9920940808

ISIN: INE807F01027 I REUTERS: EQU.BO Website: <u>www.sequent.in</u>

Certain statements in this document that are not historical facts are forward looking statements. Such forward-looking statements are subject to certain risks and uncertainties like government actions, local, political, or economic developments, technological risks, and many other factors that could cause actual results to differ materially from those contemplated by the relevant forward-looking statements. SeQuent Scientific Ltd. will not be in any way responsible for any action taken based on such statements and undertakes no obligation to publicly update these forward-looking statements to reflect subsequent events or circumstances.





Except for the historical information contained herein, statements in this presentation and the subsequent discussions, which include words or phrases such as "will", "aim", "will likely result", "would", "believe", "may", "expect", "will continue", "anticipate", "estimate", "intend", "plan", "contemplate", seek to", "future", "objective", "goal", "likely", "project", "should", "potential", "will pursue", and similar expressions of such expressions may constitute "forward-looking statements". These forward looking statements involve a number of risks, uncertainties and other factors that could cause actual results to differ materially from those suggested by the forward-looking statements. These risks and uncertainties include, but are not limited to our ability to successfully implement our strategy, our growth and expansion plans, obtain regulatory approvals, our provisioning policies, technological changes, investment and business income, cash flow projections, our exposure to market risks as well as other risks. The Company does not undertake any obligation to update forward-looking statements to reflect events or circumstances after the date thereof.



Q2 FY23 has been challenging owing to macro environment headwinds, even though we continue to see strong performance in select markets. While the overall business grew 2.9% in constant currency terms, the reported revenue declined by 3.7% over Q2 FY22. EBITDA before ESOP costs stood at ₹ 150 Mn for Q2. Normalized margins (after one-time costs & currency impact) trending upwards.

The API business was subdued due to slower revival in demand and delays in concluding a few contracts. Our efforts in developing strong partnerships with the Top 10 Animal Health global companies are yielding results and we are confident to restore momentum in this business. We continue to invest in API business across key projects and upgradation of our facilities. Our Mahad facility received the prestigious EcoVadis Sustainability Silver Medal and certificate, following on from the recent TÜV Nord ISO certifications for Environment, Health & Safety (EHS) in Q1, further validating our commitment to global EHS standards.

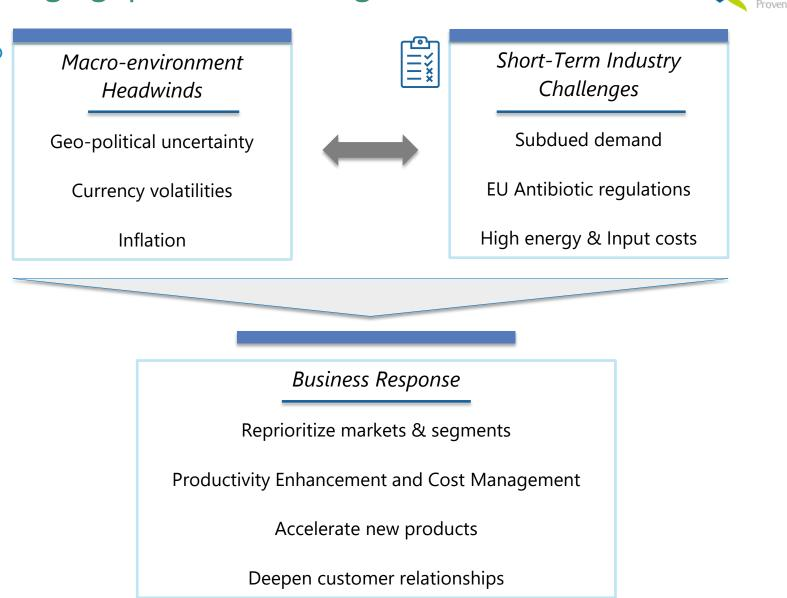
Our Formulations business grew by 14.8% on constant currency basis, driven by a strong performance in Emerging Markets and India. We continue to accelerate our efforts in these markets while simultaneously implementing profitability improvement initiatives in our businesses in Europe & Turkey. SeQuent's business model is robust, we continue to believe in it & are executing on key growth levers.

We are pleased to announce that we have signed a definitive agreement on 07 November 2022 to acquire 100% stake in Tineta Pharma Private Limited, a company incorporated in India. This acquisition, which is in line with our strategic priority to scale up India formulations business, will be EBITDA accretive and gives a significant boost to our Sequent 2.0 plans.

While the business environment is challenging due to high input costs, currency deterioration in some markets and subdued demand, the company is undertaking multiple initiatives to prioritize growth segments, remain competitive on costs and deepen our engagement with customers. We continue to invest in capabilities and talent required to deliver our ambitious plans and are confident that our initiatives would create a sustainable, long-term advantage for the company as it returns to higher levels of profitable growth.

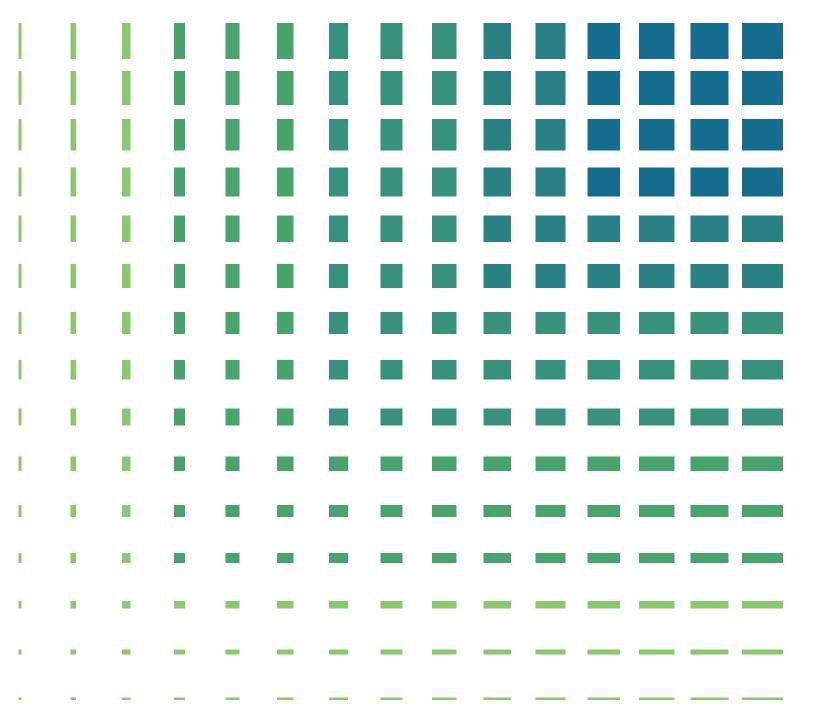
Rajaram Narayanan, Managing Director

Q2 FY23 : Challenging quarter in a tough macro environment 🚽 Sequent





ALIVIRA





Performance Overview

Revenue performance by Geography



All values in ₹ Mn

Revenue Distribution	Q2 FY23	Q1 FY22	QoQ Gr%	QoQ Gr% (in CC)	Q2 FY22	YoY Gr%	YoY Gr% (In cc)	H1 FY23	H1 FY22	YoY Gr%	YoY Gr% (In cc)
Formulations	2,395	2,448	(2.2%)	1.1%	2,365	1.3%	14.8%	4,842	4,632	4.5%	17.1%
Europe	899	1,036	(13.3%)	(11.2%)	1,055	(14.8%)	(7.3%)	1,935	2,108	(8.2%)	(0.5%)
Emerging Markets	1,178	1,175	0.2%	5.2%	1,022	15.2%	34.2%	2,351	2,010	17.0%	31.2%
India	319	237	34.4%	34.4%	288	10.9%	10.9%	557	515	8.2%	8.2%
APIs	920	888	3.6%	0.9%	1,104	(16.6%)	(21.4%)	1,808	2,015	(10.2%)	(14.4%)
Other Sales	26	47	NM	NM	37	NM	NM	74	64	NM	NM
Global Sales	3,341	3,383	(1.2%)	0.6%	3,506	(4.7%)	2.9%	6,724	6,711	0.2%	7.6%
Adjustment* - Ind AS 29	35	30			-	-	-	65	-	-	-
Reported Sales	3,376	3,413	(1.1%)	0.6%	3,506	(3.7%)	2.9%	6,789	6,711	1.2%	7.5%

Overall business grew by 2.9% cc during Q2 FY23, H1 achieving in-market cc growth of 7.5% y-o-y

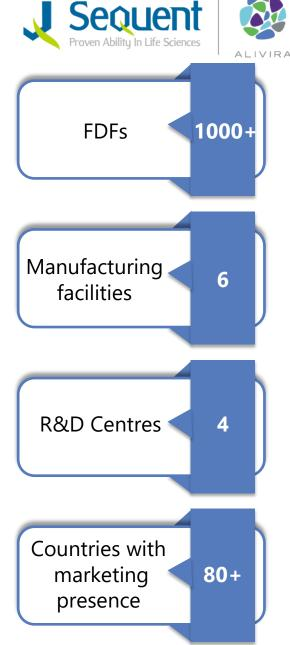
- ✤ Formulations maintains momentum in Q2 with 14.8% cc growth
 - Emerging Markets and India continue to deliver double digit growth, despite currency pressures in Turkey
 - Europe had a muted quarter given macro headwinds near-term focus on cost efficiencies
- API performance impacted by subdued demand owing to macro weaknesses impact on formulations customers however, growth in focus areas of Regulated markets business, Top 10 Animal Health players and new products remains strong

Formulations : Sustaining momentum in key markets

Key Updates

- Q2 revenues at ₹ 2.39 Bn, +14.8% (cc) in markets despite stiff macro environment
- ◆ H1 revenues at ₹ 4.84 Bn; +11% 3-year CAGR anchored by a globally diversified business model
- Strong performance in focus growth areas: Emerging markets and India continue to perform well, driving overall formulations growth
 - India business delivers consistent growth despite market tailwinds and seasonal variations. Further building India with a substantive acquisition (detailed slides follow)
- Macro challenges in the near term in certain markets: Europe and Turkey impacted by tough macro situation leading to demand contraction; currency volatilities and high inflation continue
 - Near-term focus is to manage costs to counter macro headwinds





cc- Constant Currency

Diversified formulations to continue driving sustainable value creation



	India	Emerging Markets	Europe
Market Presence			
Species Coverage	Cattle & Poultry	 LATAM - Swine & Poultry Turkey - Cattle & Ruminant Other EMs - Multi species 	 Cattle, Swine, Poultry, ^Companion, ^Equine – Multi species model
Commercial Strength*	□ ~150	□ ~100	□ ~50
Revenues (₹ Mn) & Growth	391 2.6x 1,021 FY20 FY22	4,590 3,753 1.2x FY20 FY22	3,645 1.2x 4,205 FY20 FY22
Infrastructure Capabilities	 Mfg. – India R&D – India 	 Mfg. – All manufacturing sites R&D – Spain, Brazil, Turkey 	 Mfg. – Spain & Germany R&D – Spain & India
Growth Drivers /	60%+ CAGR over last 3 years via organic initiatives	 Portfolio leveraged for new markets entry New product launches driven by R&D 	 New launches & R&D Pipeline (Tulaject, Citramox LA, Halofusol,
Strategic Initiatives	 Reliable macro environment for strategic investments 	 Consolidation of acquired businesses NOURRIE acquired (FY22) – entry into 	Gastro-Herb Plus) New BD partnerships
	TINETA acquired (FY23)	Companion animal segment in Brazil	Driving cost efficiencies

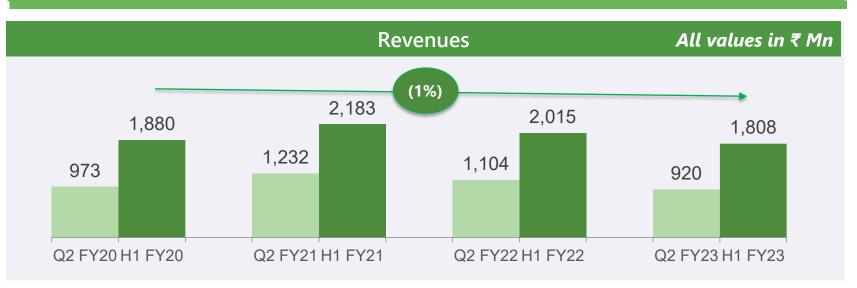
* On ground presence through direct field force, distributor channel field force additional

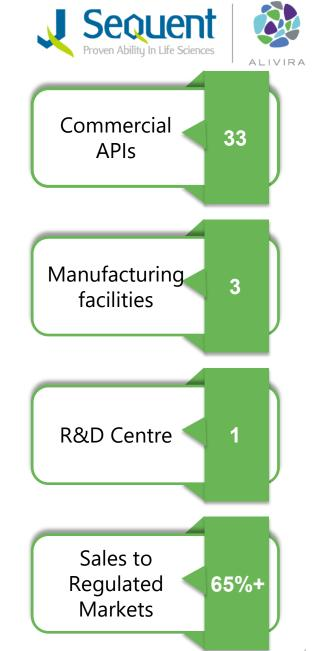
^ Primarily through Distributed portfolio

API : Challenging quarter... Acceleration program in place

Key Updates

- ◆ Q2 revenues at ₹ 920 Mn, performance impacted by erratic demand and price pressures
- H1 revenues at ₹ 1.81 Bn, 3-year CAGR flat, new product pipeline to drive near-term growth
- Susiness contribution from regulated market customers & Top-10 AH players well sustained
- Mahad site received EcoVadis Sustainability Silver Medal and certificate: Sequent's sustainability management system ranked among Top 25% of participating companies – significant milestone in validation of the EU GMP approved facility's EHS standards
- Submitted 1 new CEP filing total 25 USVMF filings, 12 CEP approvals

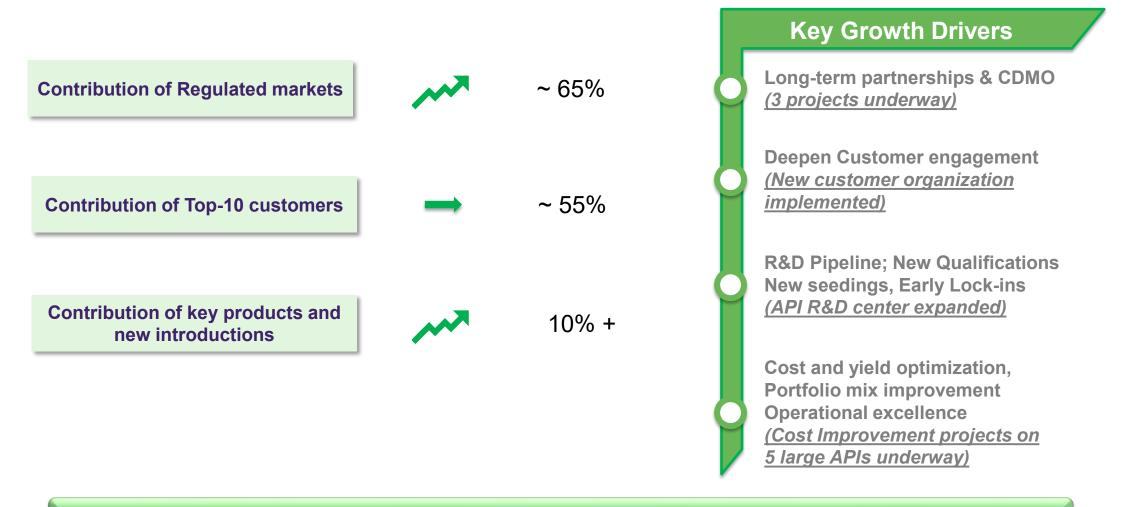




API business quality Improving : Regulated markets, Top customers and new products



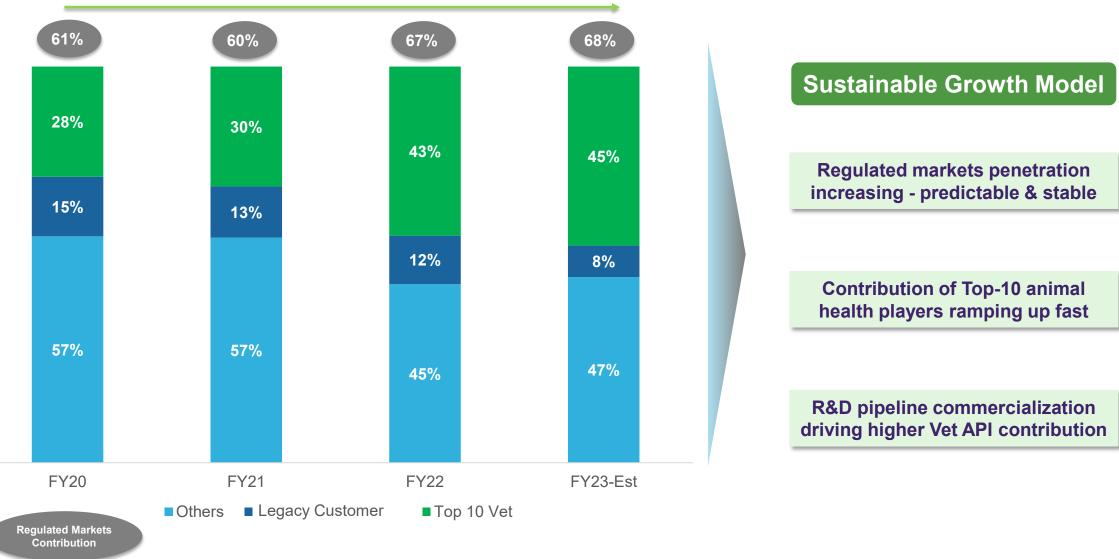




Focus on Regulated markets and New products to deliver sustainable long term growth

Improving quality of API business: Regulated markets & Top animal health customers contribution continuously increasing







Acquisition of Tineta Pharma: Top livestock company in India



Tineta



Tineta Pharma Pvt. Ltd.

- 25 year old profitable company in India
- FY 2021-22 Revenues exceeded ₹ 810 Mn
- Top Animal Health player focused on livestock sector
- Strong on ground commercial presence with robust field force of 270+
- Established leading brand "Vitum" range with revenues of ₹ 500 Mn+
- 30 commercialised brands with a strong pipeline

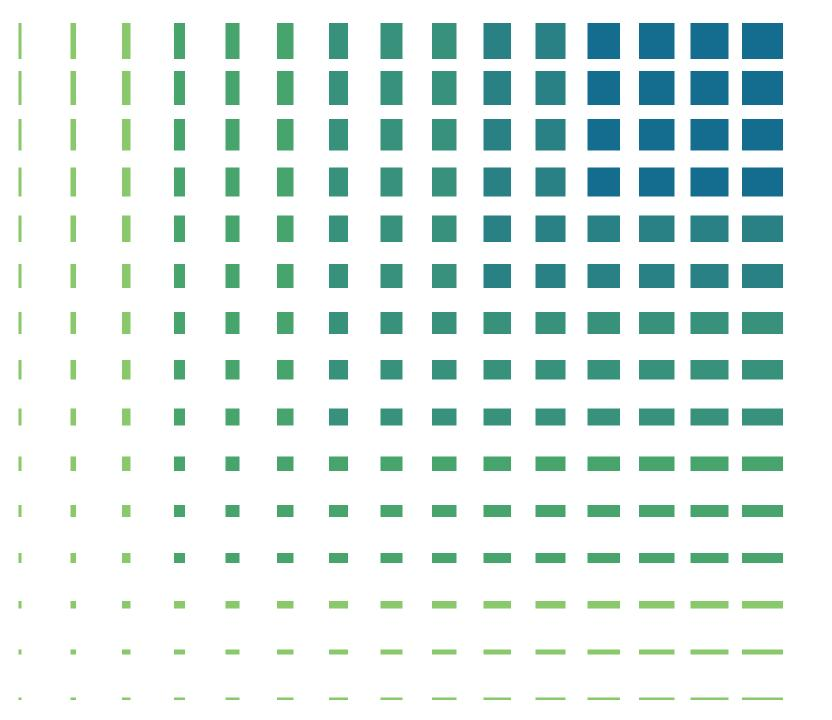
Key Transaction Terms

- Sequent to acquire 100% stake of promoters
- Total Enterprise value : ₹ 2,180 Mn
 - Cash consideration ₹ 1,530 Mn ٠
 - Preferential allotment of Sequent shares ₹ 650 Mn
- Transaction expected to close in Q4 FY 23, subject to customary closing conditions
- One founder promoter to continue with the business for around 1 year

Sequent strengthens position as Top-10 Veterinary player in India 🚽 Sequent









Financials

Consolidated Financials

All values in ₹ Mn 💙



						1
Particulars	Q2 FY23 Unaudited	Q1 FY23 Unaudited	Q2 FY22 Unaudited	H1 FY23 Unaudited	H1 FY22 Unaudited	FY22 Audited
Revenue from Operations	3,376	3,413	3,506	6,789	6,711	14,128
Material Consumption	(1,979)	(1,967)	(2,004)	(3,946)	(3,667)	(7,930)
Gross Margin	1,397	1,446	1,501	2,843	3,044	6,198
%	41.4%	42.4%	42.8%	41.9%	45.4%	43.9%
Employee Benefit Expenses	(526)	(554)	(477)	(1,080)	(977)	(1,985)
Operating Expenses	(721)	(691)	(682)	(1,412)	(1,366)	(2,791)
EBITDA (pre ESOP)	150	201	342	351	700	1,423
%	4.4%	5.9%	9.8%	5.2%	10.4%	10.1%
ESOP cost	(98)	(91)	(145)	(190)	(302)	(329)
EBITDA	51	110	197	161	398	1,094
%	1.5%	3.2%	5.6%	2.4%	5.9%	7.7%
Exceptional Items		(32)	-	(32)	-	-
Ind AS 29 Adjustment	(33)	(40)	-	(74)	-	-
Exchange Gain / (Loss)	11	(49)	(0)		11	63
Other Income	9	9	8	(38)	23	45
Finance Cost		(68)	(33)	18	(63)	(158)
Depreciation	(81)	(139)	(132)	(149)	(258)	(515)
Earnings Before Tax	(134)	(209)	39	(273)	112	529
Taxes	(177)	56	99	(387)	53	(82)
Earnings After Tax	133	(153)	138	189	165	448
Minority Interest	(44)	(4)	(5)	(198)	13	38
Earnings after Minority Interest	(7)	(150)	143	(10)	152	410
	(38)			(187)		

Q2 Operating Performance – One offs



All values in ₹ Mn

Particulars	Q2 FY23	Q1 FY23
EBITDA (Pre ESOP)	150	201
% of Revenue	4.4%	5.9%
One offs		
Plant safety and improvement	32	-
Hyperinflation impact	24	17
Adjusted EBITDA (pre ESOP)	205	218
% of Revenue	6.1%	6.4%

Key Balance Sheet Items

Y	Sequent Proven Ability In Life Sciences	
	rioven soling in Life Selences	ALIVIRA



Particulars	Sep- 22*	Mar-22^
Shareholders Funds	7,375	6,921
Minority Interest	443	480
Net Debt	3,405	2,542
Investments	1	368
Tangible Assets	3,565	3,263
Intangible Assets	2,981	2,498
Working Capital	4,604	4,222
Put / Buyout Liabilities	-	159

All values in ₹ Mn

Balance Sheet Highlights

- Rise in Net Debt on account of additional working capital facility in * India and Turkey – ₹ 396 Mn
- Capex increase in Vizag post fire incident ~ ₹ 165 Mn *
- Buyout Liabilities of ₹ 159 Mn paid on account of Nourrie acquisition *

* Sep'22 is adjusted for impact of hyperinflation accounting in Turkey as per Ind AS 29 - 'Accounting for Hyperinflationary economies'

^Mar'22 is restated on account of Nourrie amalgamation



For details, feel free to contact:



Registered Office: 301/A, 'Dosti Pinnacle', Plot No. E7, Road No. 22, Wagle Industrial Area, Thane (W), Maharashtra, India Websites: <u>www.sequent.in</u>, <u>www.alivira.co</u> | CIN: L99999MH1985PLC036685 | BSE Code:512529 | NSE: SEQUENT | ISIN: INE807F01027

Certain statements in this document that are not historical facts are forward looking statements. Such forward-looking statements are subject to certain risks and uncertainties like government actions, local, political or economic developments, technological risks, and many other factors that could cause actual results to differ materially from those contemplated by the relevant forward-looking statements. SeQuent Scientific Ltd. will not be in any way responsible for any action taken based on such statements and undertakes no obligation to publicly update these forward-looking statements to reflect subsequent events or circumstances.

